



SUHNER[®] FIBEROPTIC CONNECTOR FAMILY E-2000[™]



E-2000[™] "Safety" from SUHNER[®] FIBEROPTIC

The E-2000[™] is a premium connector which meets international connector standards **CECC 86 275-801/802 and IEC 61 754-15.** Recent improvements to the E-2000[™] system have again improved its handling and safety making it the highestperforming connector available on the market today.

Safety

- In addition to high performance, the E-2000[™] offers safety and time-savings. With its new full-metal protection flap and integrated metal diaphragm in the adapter, the E-2000[™] conforms to the highest safety requirements in all current laser classes.
- In addition, all optical functional parts are protected from mechanical damage and dust.
- The mechanical and color coding system can be changed at the connector and at the adapter. This system prevents interconnection errors and helps to save time during installation and maintenance.
- Easily establish permanent connections by simply removing the lock-up lever. The positive locking design prevents any accidental disconnection of the connector and allows easy handling even with high packing densities and poor access or visibility.

The Connector for the New Millennium

Integrated Laser Protection



The integrated full-metal diaphragm in the adapter protects from emerging laser light. The full-metal safety cap in the connector opens and closes automatically. The safety cap has an integrated spring safety device which prevents the ferrule end faces from becoming dirty or damaged.

Because both the adapter and connector have shutters, the E-2000[™] offers optimal protection, especially in high-power laser systems.

Performance

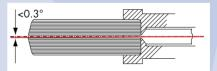
The E-2000[™] is used world-wide by network providers of CATV and telecommunication services. For performance and quality, the E-2000[™]'s performance and quality are in a class of its own. With an IL of 0.1 dB, APC RL >85 dB, the E-2000[™] is especially suited for installation in global high-performance networks. The full ceramic ferrule guarantees constant and accurate values during the termination process and offers a constant, high quality and a reliable data transmission.

Zirconia Ferrule



The rugged metallic one-piecedesign inner component and the zirconia full ceramic ferrule guarantee the fastest and highest performance consistency during termination.

Tilt angle



The tilt angle, together with the fiber offset, determine the insertion loss. Thanks to the high-precision ferrule inner diameter, a negligible small tilt angle (<0.3°) is attained. This value has almost no influence on the insertion loss.

E-2000[™] Connector

Specifications

		Singlemode		Singlemode APC 8°		Multimode
		Тур.	Max.	Тур.	Max.	Тур.
Insertion loss IL [dB]		0.12	< 0.41	0.12	< 0.41	
Conditioned by type of connector						0.4 ²
(see below)		0.09	< 0.31	0.09	< 0.3 ¹	
Return loss [dB]	PC	> 49	> 45		> 85	
	UPC	> 52	> 50		> 00	
¹ each-to-each JEC 61300-3-34 method 2		² IEC 874-1 met	thod 6			

Strain relief	100N
Operating temperature	-40 °C to +85 °C, conditioned by type of cable
Durability	min. 1000 cycles
Assembly procedure	glue and polish
Connection	physical contact
Lock mechanism	snap-on
Standards	EN 186-270 / CECC 86 275-801/802 / IEC 61 754-15
Ferrule material	full ceramic zirconia
Connector material	UL 94-VO
Adapter material	UL 94-VO, slotted ceramic sleeve

Ordering Table Connect	tors		IL max.*	
FLSH-2000-A005	Singlemode	FLSH connector blue, High-End	0.4dB ¹⁾	
FLSH-2000-H001	Singlemode	Singlemode FLSH connector blue, Premium		
FLSH-2000-A608	Singlemode APC 8°	FLSH connector green, High-End	0.4dB ¹⁾	
FLSH-2000-H600	Singlemode APC 8°	FLSH connector green, Premium	0.3dB ¹⁾	
FLSH-2000-B003	Multimode	FLSH connector beige		
ZUP-DUP-BK1	Duplex clamp	(25 pieces), metal		

*conditioned by type of termination process

Ordering Table Adapters

•				
Adapter type:	Mounting:	Sleeve of:	Colour:	Туре:
MM	with 2-hole flange	zirconia ceramic	beige	FLSH-FLSH-D102
SM	with 2-hole flange	zirconia ceramic	blue	FLSH-FLSH-D100
SM (APC 8°)	with 2-hole flange	zirconia ceramic	green	FLSH-FLSH-D600
Compact MM	integrated fixing springs	zirconia ceramic	beige	FLSH-FLSH-A101
Compact SM	integrated fixing springs	zirconia ceramic	blue	FLSH-FLSH-A100
Compact APC	integrated fixing springs	zirconia ceramic	green	FLSH-FLSH-A600
Quick-mounting spring	(25 pieces), metal			9801.93.A
1) Factoria a serie (FO (1200				

¹⁾Each-to-each IEC 61300-3-34 method 2

E-2000[™] Coding System

Mechanical coding system

The new mechanical and colour coding system allows

fast and secure installation of the connector and the adapter. It ensures mating without risk of confusion. Connectors and adapters without coding are still available and fit on any coded piece.

Order table

	•											
Order numbe	er:						Order numb	er:				
FLSH-FLSH-				Adapter			FLSH-2000-			Connector		
	D102			Multimode	beige			B001		Multimode	beige	
	D100			Singlemode	e blue			A005		Singlemode	blue	
	D600			APC	green			H001		Singlemode	blue P	Premium
		-A0	0	uncoded	colour o	of adapter		A608		APC	green	
		-A1	1	Key 1	red	coded		H600		APC	green P	remium
		-A2	2	Key 2	brown	"			-C1	Key 1	red	coded
		-A3	3	Key 3	yellow	"			-C2	Key 2	brown	"
		-A4	4	Key 4	orange	"			-C3	Key 3	yellow	"
		-A5	5	Key 5	purple	"			-C4	Key 4	orange	"
		-A6	6	Key 6	white	"			-C5	Key 5	purple	"
		-AA	А	Key 7	red	uncoded			-C6	Key 6	white	"
		–AB	В	Key 8	brown	"			-CA	Key 7	red u	incoded
		-AC	С	Key 9	yellow	"			–CB	Key 8	brown	"
		-AD	D	Key 10	orange	"			-CC	Key 9	yellow	"
		-AE	Ε	Key 11	purple	"			-CD	Key 10	orange	"
		-AF	F	Key 12	white	"			-CE	Key 11	purple	"
		-AG	G	Key 13	green	"			-CF	Key 12	white	"
		-AH	Н	Key 14	blue	"			-CG	Key 13	green	"
		-Al	Т	Key 15	black	"			–CH	Key 14	blue	"
		-AJ	J	Key 16	grey	"			-CI	Key 15	black	"
		–AK	К	Key 17	pink	"			-CJ	Key 16	grey	"
		-AL	L	Key 18	turquoi				–CK	Key 17	pink	"
			╘	Coding fra					-CL	Key 18	turquois	ie ″
			->	Coding fra	me fronts	side						

Examples:

FLSH-FLSH-D600-A14 green adapter + 1 red coding frame on frontside, 1 orange coding frame backside

FLSH-2000-A001-C1 blue connector + 1 red coding





Connector E-2000[™] A Complete Program for Every Applica

E-2000[™] Compact Adapter



The E-2000[™] compact adapter is space saving and comes equipped with a **quick-lock mechanism**. This compact version of the standard E-2000[™] connector does not require screws or other fastening devices. The fixing spring shackles are integrated in the adapter housing and are suited for front plates with a wall thickness of up to 1.6 mm and SC standard cutouts.

Ordering table compact adapter

Description	Color	Order no.
Multimode	beige	FLSH-FLSH-A101
Singlemode	blue	FLSH-FLSH-A100
APC	green	FLSH-FLSH-A600
Quick-mountig spring	(25 pieces), metal	9801.93.A

E-2000[™] Hybrid Adapters



E-2000[™] Hybrid Adapters allow connections between the E-2000[™] connector and FCPC, FLSA or FSC connectors. All Hybrid Adapters are equipped with a slotted zirconia ceramic sleeve. The adapter operates at temperatures between -40°C to +85°C.

Ordering table hybrid adapters

Order no.	Description			
FLSH-FCPC-D101	Hybrid adapter FLSH-FCPC	Singlemode PC	blue	groove width 2.15 mm
FLSH-FCPC-D601	Hybrid adapter FLSH-FCPC	Singlemode APC	green	groove width 2.15 mm
FSLH-FCPC-D602	Hybrid adapter FLSH-FCPC	Singlemode APC	green	groove width 2 mm
FLSH-FLSA-D101	Hybrid adapter FLSH-FLSA	Singlemode PC	blue	
FLSH-FLSA-D601	Hybrid adapter FLSH-FLSA	Singlemode APC	green	
FLSH-FSC-D101	Hybrid adapter FLSH-FSC	Singlemode PC	blue	
FLSH-FSC-D601	Hybrid adapter FLSH-FS	Singlemode APC	green	
FLSH-FSC-D101	Hybrid adapter FLSH-FSC	Singlemode PC	blue	

tion

E-2000[™] Strain Relief Boot



The E-2000[™] Strain Relief Boot is designed for installation of the E-2000[™] connector into racks with tight space conditions. The 90° boot guarantees the

minimal bending radius is not breached.

Ordering table 90° strain relief boot Description Color Order

Description	Color	Order no.
Strain relief boot	green	9890-95-P

E-2000[™] Receptacles



The E-2000[™] Receptacle combines active opto-electronic parts with the E-2000[™] connector family.

The E-2000[™] Receptacle serves as the base of lasers, VCSEL's and photo-diodes. The assembled laser unit (TO-46) is electrically isolated from the E-2000[™] Receptacle (max. voltage 20 V), so the diode is protected from ESD influences.

Technical data

- 40 to 85°C
- 40 to 85°C
> 55 dB
< 0.2 dB
min. 1000 cycles

Order note:

The E-2000 $^{\rm TM}$ Receptacle is manufactured individually according to the customer's specifications.

E-2000[™] Singlemode Assembly Classes

SUHNER FIBEROPTIC manufactures cables, connectors and cable assemblies to the highest quality standards. Different assembly classes are offered to meet individual needs.

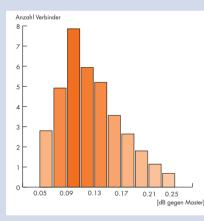
SUHNER FIBEROPTIC cable assemblies offer:

- the highest reproducible quality due to large-scale manufacturing processes
- integrated production SUHNER FIBEROPTIC is one of the few fiber optic companies who manufactures its complete connector and cable portfolio in-house
- guaranteed high compatibility thanks to in-house production
- full ceramic ferrules on all connectors which guarantees optimal performance and high durability.

The SUHNER FIBEROPTIC performance steps allow the customer to order E-2000[™] singlemode assemblies according to his specific quality requirements.

Premium Class

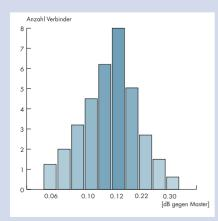
Premium assemblies excel by outstanding values. Premium manufacturing processes guarantee an outstanding quality.



	each-t	o-each	to master		
Insertion loss	max.	0.3 dB	0.25 dB		
	typ.	0.09 dB			
Return loss	PC	> 45 dB			
	APC	> 85 dB			
Ferrule end face geometry ¹⁾					
Fibre height	PC	max125 nm to +50 nm			
		(conditioned by radius)			
	APC	±100 nm			
Apex offset	< 50	um			
Radius	PC	7 to 25 mm			
	APC	5 to 12 mm			
Tuning	all cor	nnectors are ad	justed		
¹⁾ acc. to GR-326-Core, issue 3					

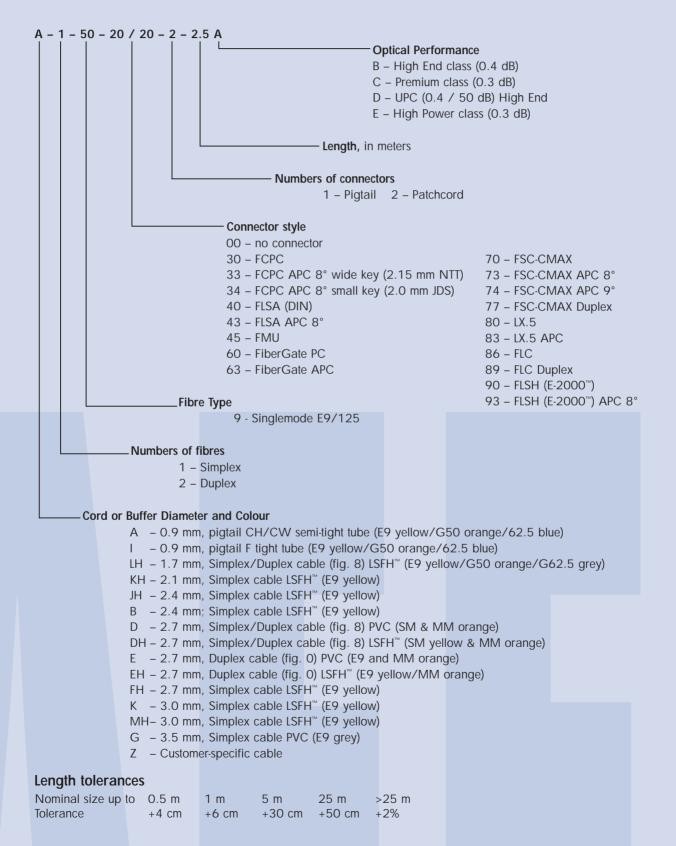
High-End Class

High-End assemblies correspond to world-wide current standards. Choose High-End manufacturing processes for an optimized price/perfromance ratio.



	each-to-each		to maste	r	
Insertion loss	max.	0.4 dB	0.35 dB		
	Тур.	0.12 dB			
Return loss	PC	> 45 dB			
	UPC	> 50 dB			
	APC	> 85 dB			
Tuning	all connectors are adjusted				

Ordering Code Cable Assemblies



E-2000[™] Compact Module



The E-2000TM/3U can be equipped with up to 12 pigtails type E-2000TM, FSC, FST and FCPC connectors and is the ideal compact module for space-saving rack installations.

allows extremely high packing densities. It is possible to connect up to 144 fibers in a 19" rack installation, using only 3 rack spaces, making the E-2000™/3U one of the most compact modules.

The unique internal connector mounting device allows for quick replacement of adapters without the use of tools. Adapters are simply added or replaced from the front of the panel, by hand, while the connectors in the back of the panel are secured in place. If required, adapters may be added after the initial installation on an as-needed basis. A fixing bracket with radiuslimited leading protects the multi-fiber loose tube cable from outside influences. The pre-assembled pigtails are mechanical and color coded, to prevent incorrect connections. The overlength and splice cassettes are integrated in the cover, to prevent fibers from being damaged.

Designed as a rugged compact module, the new E-2000[™]/3U

compac	, mouule	- ordering	y coue				
KPM3						Compact module 3U	
	7U-					7 sub units with multi-fiber loose tube entrance	
		FLSH-				Assembled with E-2000 [™] pigtails	
		FSC-				Assembled with FSC pigtails	
		FST-				Assembled with FST-HQ pigtails	
		FCPC-				Assembled with FCPC pigtails	
		FSCD-				Assembled with FSC Duplex	
		FLC-				Assembled with FLC pigtails	
		LX5-				Assembled with LX.5 pigtails	
		FMTJ-				Assembled with MT-RJ pigtails	
			12			Pigtail amount	
				А		Singlemode HRL (APC 8°)	
				В		Singlemode PC	
				С		Multimode 50 µm	
				D		Multimode 62.5 µm	
KPM3	7U-		12	·		Order Number	
Compact module accessories:							
Blanking	plate 7TE					KPM3-BLD-7TE	
Rack unit	t					KPM3-BGT-7TE	
Guiding	channel					KPM3-RANG-001	
Conveyo	r tray					KPM3-UEB-001	

Compact module - ordering code

Fiber Optic Inspection Set



The E-2000[™] inspection set includes the necessary devices for the expertise and the cleaning of fibre optic connectors in the field. The application possibilities of the inspection set includes the installation, the operation and the maintenance of fibre optic networks. The inspection set components can be used as well for multimode as for singlemode applications.

Content:

- cleaning clothes, 200 pcs.
- microscope, 400 times magnification
- adapter E-2000™
- cleaning brushes
- 1 bottle isopropyl alcohol
- red ligth source
- air pressure bottle

Ordering table fibre optic inspection setDescriptionArticle no.Fiber Optic Inspection Set24300789

SUHNER=Registered Trade Mark

HUBER+SUHNER group is certified according to ISO 9001 und 14001.

Waiver

Waiver While the information contained in this folder has been carefully compiled to the best of our present knowledge, it is not intended as representation or warranty of any kind on our part regarding the filness of the products concerned for any particular use or purpose and neither shall any statement contained herein be construed as a recom-mendation to infringe any industrial property rights or as a license to use any such instructions of these of each product for any particular process must be chocked before rights. The fitness of each product for any particular purpose must be checked beforehand with our specialists.

E-2000[™] is manufactured under license of Diamond SA, CH-6616 Losone.



HUBER+SUHNER AG Netconnect Division CH-9100 Herisau Tel. +41 (0)71 353 41 11 Fax +41 (0)71 353 46 47 www.hubersuhner.com